


Installation Manual - Matte Brass Hammered Door Pull



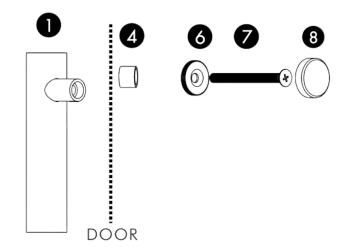



Applicable door thickness:

Wooden door: 13-42mm, Hole dia.:6mm. Wooden door: 43-70mm, Hole dia.:8mm.

Installation Instructions - Single Pull

Points 6, 7 and 8 is for a wooden/cabinet door.



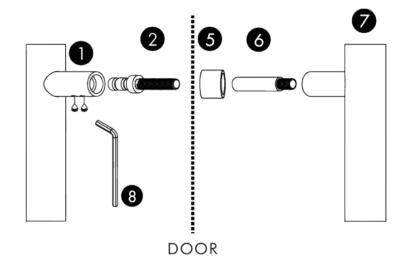


Applicable door thickness:

Wooden door: 8-30mm,Hole dia.:6mm. Wooden door: 35-63mm,Hole dia.:8mm.

Installation Instructions - Double Pull

Points 1, 2 and 8 is for a 8-30mm wooden door. Points 1, 2, 6 and 8 is for 35-63mm wooden door.

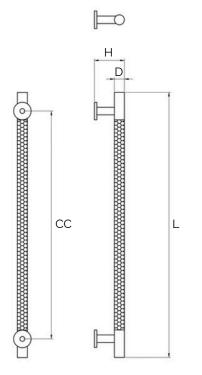




Matte Brass Hammered Door Pull (Single - Sided)








All dimensions are in mm

Sizes provided are nominal and intended as a guide

| SKU | L (Length) | CC (Centre-to-Centre) | H (Height) | D (Base) |
|------------------|----------------------|---------------------------------|----------------------|--------------------|
| DAP-002-S300-MBR | 300 | 250 | 53 | 20 |
| DAP-002-S450-MBR | 450 | 385 | 53 | 20 |
| DAP-003-S600-MBR | 600 | 534 | 53 | 20 |

Inclusions:

• x2 units of the following:



• Allen key





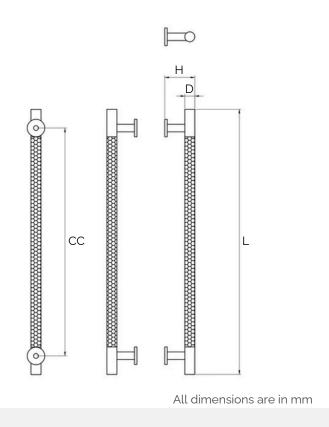
Product Care: Wipe and clean with a damp cloth and do not use any cleaning agents or chemicals.



Matte Brass Hammered Door Pull (Double - Sided)







^{*}Sizes provided are nominal and intended as a guide*

| SKU | L (Length) | CC (Centre-to-Centre) | H (Height) | D (Base) |
|------------------|----------------------|---------------------------------|----------------------|--------------------|
| DAP-002-D300-MBR | 300 | 250 | 53 | 20 |
| DAP-002-D450-MBR | 450 | 385 | 53 | 20 |
| DAP-003-D600-MBR | 600 | 534 | 53 | 20 |

Inclusions:

• x2 units of the following:





• Allen key



