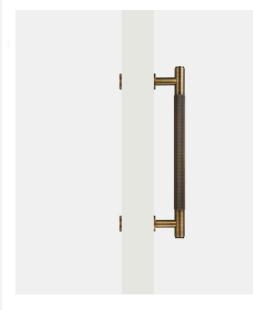


Installation Manual – Antique Bronze Brass Diamond Knurled Door Pull

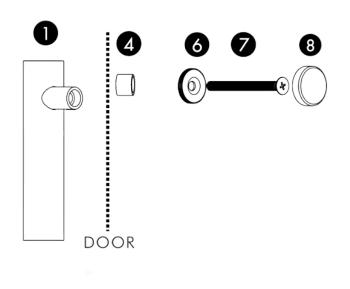




Applicable door thickness: Wooden door: 13-42mm,Hole dia.:6mm. Wooden door: 43-70mm,Hole dia.:8mm.

Installation Instructions - Single Pull

Points 6, 7 and 8 is for a wooden/cabinet door.

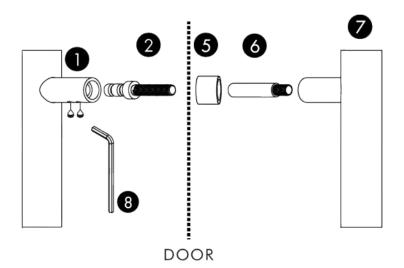




Applicable door thickness: Wooden door: 8-30mm,Hole dia.:6mm. Wooden door: 35-63mm,Hole dia.:8mm.

Installation Instructions - Double Pull

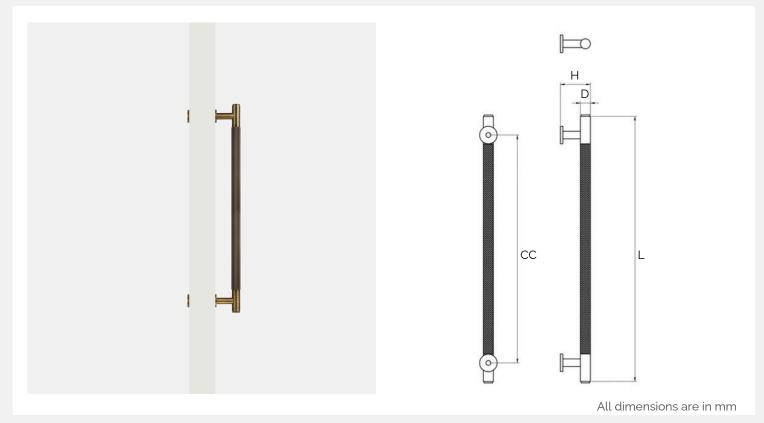
Points 1, 2 and 8 is for a 8-30mm wooden door. Points 1, 2, 6 and 8 is for 35-63mm wooden door.





Antique Bronze Brass Diamond Knurled Door Pull (Single - Sided)



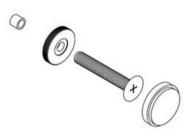


Sizes provided are nominal and intended as a guide


SKU	L (Length)	CC (Centre-to-Centre)	H (Height)	D (Base)
DAP-004-S300-AB	300	250	53	20
DAP-004-S450-AB	450	385	53	20

Inclusions:

• x2 units of the following:



• Allen key

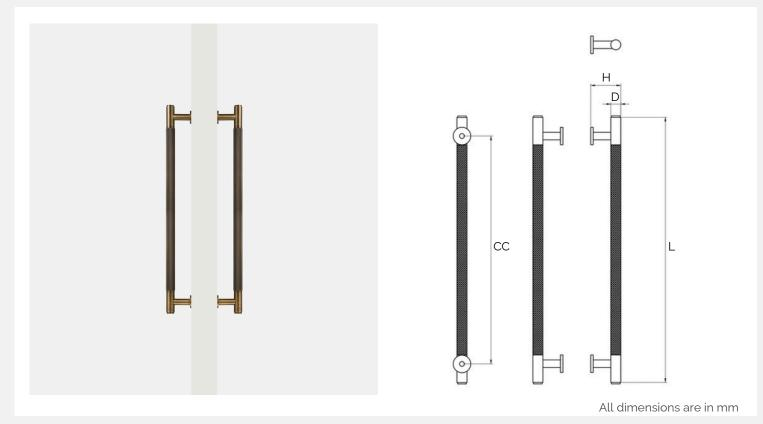






Antique Bronze Brass Diamond Knurled Door Pull (Double - Sided)





Sizes provided are nominal and intended as a guide

SKU	L (Length)	CC (Centre-to-Centre)	H (Height)	D (Base)
DAP-004-D300-AB	300	250	53	20
DAP-004-D450-AB	450	384	53	20

Inclusions:

• x2 units of the following:



• Allen key





Product Care : Wipe and clean with a damp cloth and do not use any cleaning agents or chemicals.