


## Installation Manual - Antique Bronze Brass Linear Knurled Door Pull



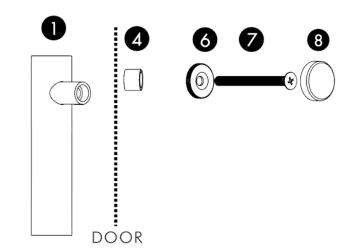


#### Applicable door thickness:

Wooden door: 13-42mm,Hole dia.:6mm. Wooden door: 43-70mm,Hole dia.:8mm.

### **Installation Instructions - Single Pull**

Points 6, 7 and 8 is for a wooden/cabinet door.



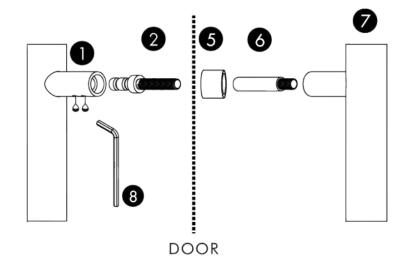


#### Applicable door thickness:

Wooden door: 8-30mm,Hole dia.:6mm. Wooden door: 35-63mm,Hole dia.:8mm.

#### Installation Instructions - Double Pull

Points 1, 2 and 8 is for a 8-30mm wooden door. Points 1, 2, 6 and 8 is for 35-63mm wooden door.

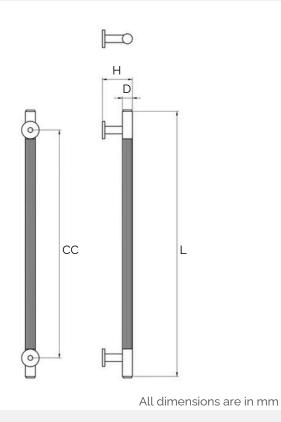




## Antique Bronze Brass Linear Knurled Door Pull (Single - Sided)







\*Sizes provided are nominal and intended as a guide\*

SKU	<b>L</b> (Length)	<b>CC</b> (Centre-to-Centre)	<b>H</b> (Height)	<b>D</b> (Base)
DAP-005-S300-AB	300	250	53	20
DAP-005-S450-AB	450	385	53	20

#### Inclusions:

• x2 units of the following:



• Allen key





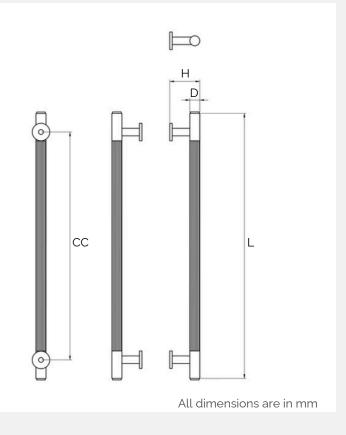
\*Product Care: Wipe and clean with a damp cloth and do not use any cleaning agents or chemicals.\*



# Antique Bronze Brass Linear Knurled Door Pull (Double - Sided)







<sup>\*</sup>Sizes provided are nominal and intended as a guide\*

SKU	<b>L</b> (Length)	<b>CC</b> (Centre-to-Centre)	<b>H</b> (Height)	<b>D</b> (Base)
DAP-005-D300-AB	300	250	53	20
DAP-005-D450-AB	450	384	53	20

#### Inclusions:

• x2 units of the following:





• Allen key





